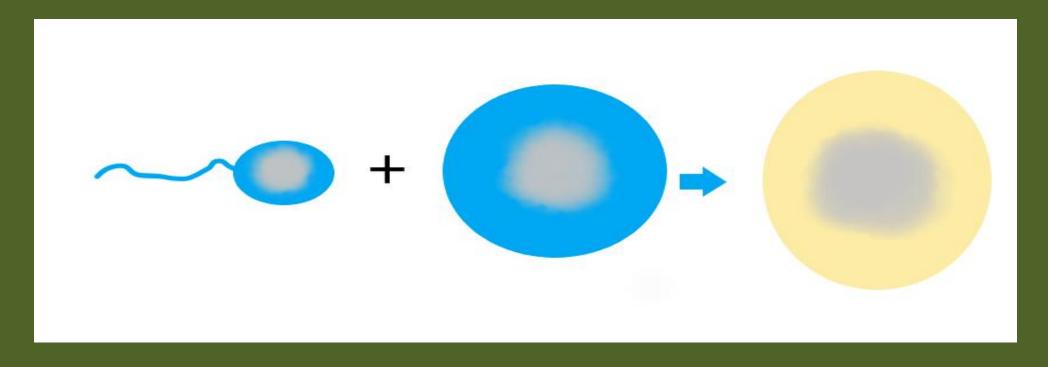
# HUMAN REPRODUCTION – THE MIRACLE OF LIFE

## **Key Points: Human Reproduction**

- Fertilisation
- Development of the Zygote
- Role of Oestrogen and Progesterone
- Diagram of a Developing Foetus
- Functions of Structures of the Developing Foetus

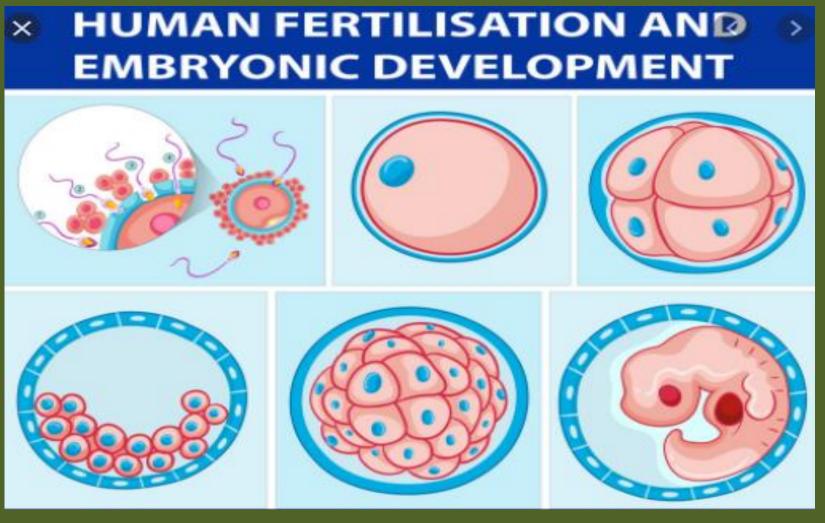
#### **Fertilisation**



23 Chromosomes + 23 Chromosomes = 46 Chromosomes in Zygote (2n)

#### **Fertilisation**

When the nuclei of a sperm cell and an ovum combine. Each gamete contributes a set of chromosomes (n), the result is a zygote (2n).



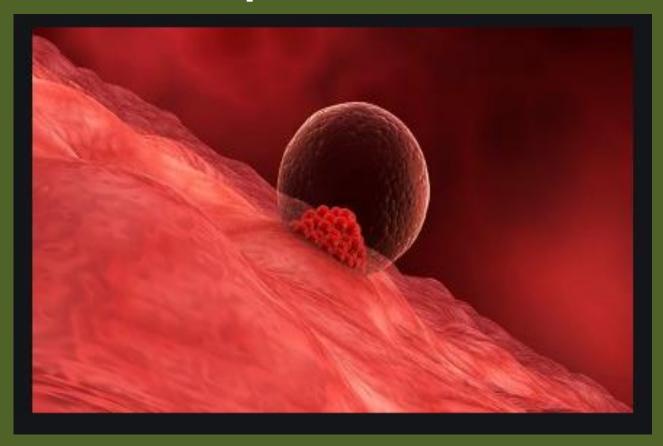
Morula

**Blastula and Blastocyst** 

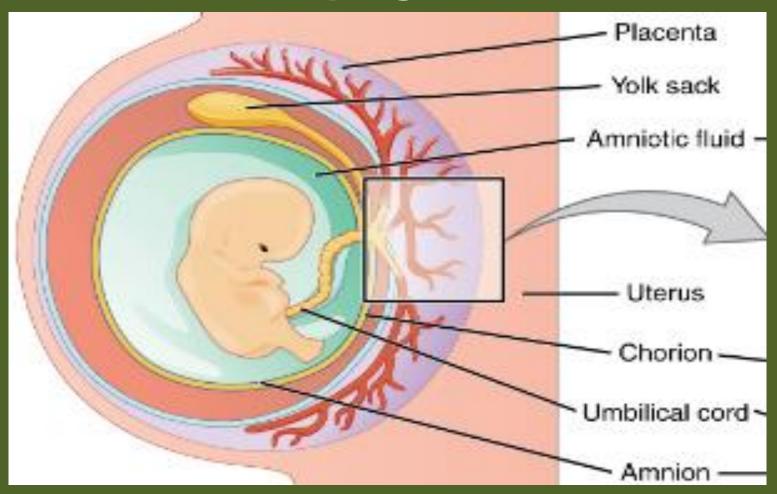
**Embryo** 

From Vectorstock.com

## **Implantation**




## **Developing Foetus**



## What are the following?

- Chorion
- Chorionic villi
- Amnion
- Umbilical cord
- Placenta

## **Developing Foetus**



### What are the functions of the following?

- Chorion
- Chorionic villi
- Amnion
- Umbilical cord
- Placenta

#### **Foetus at 20 Weeks**



#### **Functions of The Chorion**

- Plays a Role in Gases Exchange between Mother and Foetus
- Development of the Placenta
- Eliminates Foetal Waste

Foetus at 36 weeks



**Amniotic Fluid** 



#### **Functions of Amniotic Fluid**

- Prevents dehydration
- Protects the foetus against physical injury, acting as a shock absorber.
- Prevents extreme temperature changes.

**The Placenta** 



#### **Functions of the Placenta**

- Gases exchange between mother and foetus.
- Nutrients diffuse from mother's blood to foetus.
- Micro-filter to prevent viruses in mother's blood to enter the foetus.
- Allows antibodies from mother to foetus.
- Produces Progesterone.

#### The role of Oestrogen during Pregnancy

- Causes the uterus to grow.
- Triggers the development of the foetus' organs.
- Stimulates the development of the placenta.
- Regulates other female hormones.

### The role of Progesterone during Pregnancy

- Maintains the endometrium.
- Causes an increase in blood flow to the uterus.
- Prevents further ovulation during pregnancy.

#### **Key Points: Human Reproduction**

- Fertilisation
- Development of the Zygote
- Role of Oestrogen and Progesterone
- Diagram of a Developing Foetus
- Functions of Structures of the Developing Foetus

